Campus Name BAYTOWN J H Total Enrollment 742 Campus Type Middle Grade Span 06 - 08



Overall Campus Rating Not Released

Distinction Designations No Distinction Designations Released

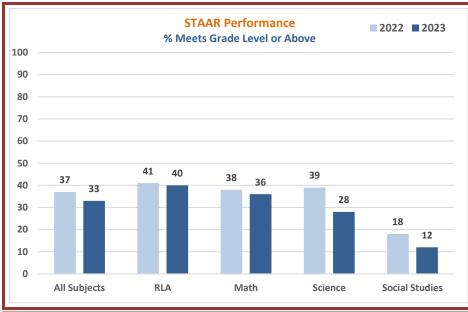
ELA/Reading Science

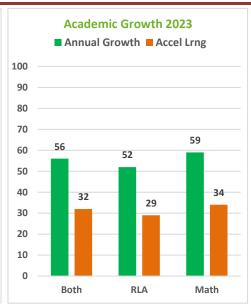
Mathematics Social Studies

Academic Growth Closing the Gaps

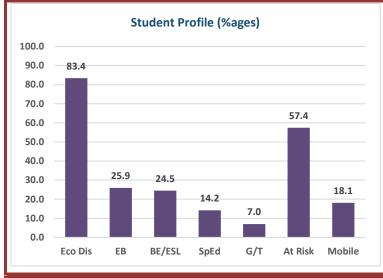
Postsecondary Readiness

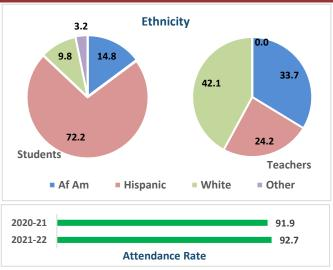
Not Released



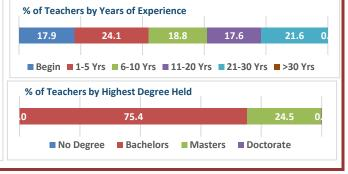


Overall Scale Score







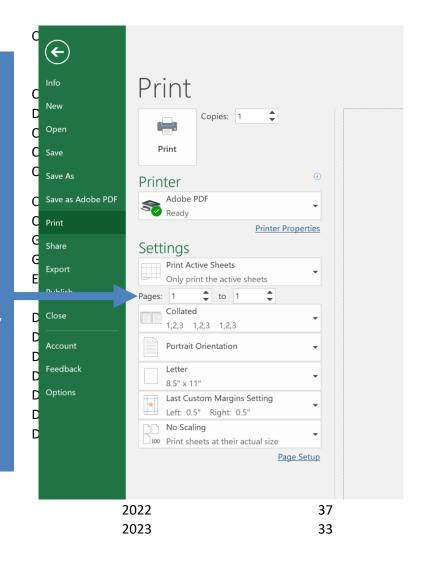


Type the 9-digit Campus Number (with no dashes or spaces) in Cell AG2.

When printing the report, **ONLY** print Page 1.

Print to Adobe <u>if</u> <u>possible</u>.

If printing to a printer other than Adobe, it may be necessary to select Page Setup and adjust the scaling to something less than 100% in order for the report to fit on 1 page.



All Subjects
37
33
Both
56
32
5 5.
Eco Dis
83.4
Af Am
14.8

Ethnicity Teachers	Af Am 33.7
Experience	
Ts Ave Experience	10.2
Ts Ave Tenure Dist	5.5
APs Ave Experience	2.0
APs Ave Tenure Dist	2.0
Ps Ave Experience	2.0
Ps Ave Tenure Dist	2.0
% Teachers by Years of Experienc	e
Begin	17.9
1-5 Yrs	24.1
6-10 Yrs	18.8
11-20 Yrs	17.6
21-30 Yrs	21.6
>30 Yrs	0.0
	100.0
Teachers by Highest Degree	
No Degree	0.0
Bachelors	75.4
Masters	24.5
Doctorate	0.1
	100.0
Attendance Rate "cleaned"	
2021-22	92.7
2020-21	91.9
2020 21	31.3
4-Year Graduation Rate	
2021-22	
2020-21	
CCMR	
2021-22	
2020-21	
Attendance Rate "cleaned"	
2021-22	92.7
2020-21	91.9

	70 IVICCIO GIAGE ECVEI O	, , ,,,,,,,,,,,,,,,,,,,,,,,,,,,,,,,,,,,			
RLA	Math	Science	Social Studies		
41	38	39	18		
40	36	28	12		
	% Meets Grade Level o	r Above			
RLA	Math	Science	Social Studies		
41	38	39	18		
40	36	28	12		
RLA	Math				
52	59				
29	34				
EB	BE/ESL	SpEd	G/T	At Risk	Mobile
25.9	24.5	14.2	7.0	57.4	18.1
Hispani	c White	Other			
72.2	9.8	3.2			

% Meets Grade Level or Above

Hispanic	White	Other
24.2	42.1	0.0