Campus Name
 GENTRY J H
 Campus Number
 101911046

 Total Enrollment
 996
 Campus Type
 Middle
 Grade Span
 06 - 08

2022-23 Accountability Summary

Overall Campus Rating Not Released

Distinction Designations No Distinction Designations Released

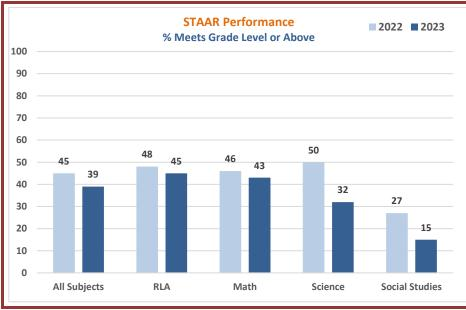
ELA/Reading Science

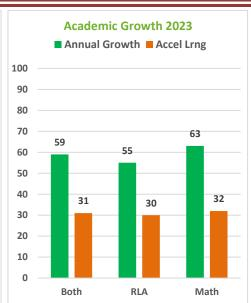
Mathematics Social Studi

Academic Growth Closing the Gaps

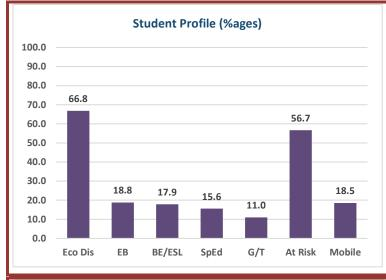
Postsecondary Readiness

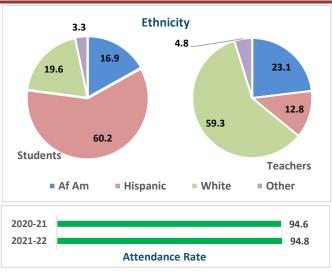
Not Released



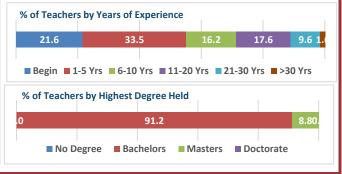


Overall Scale Score







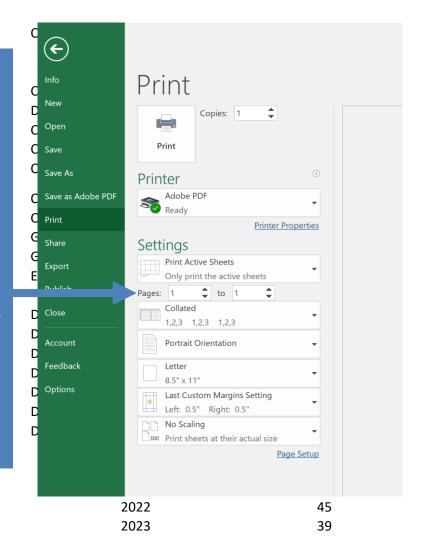


Type the 9-digit Campus Number (with no dashes or spaces) in Cell AG2.

When printing the report, **ONLY** print Page 1.

Print to Adobe <u>if</u> <u>possible</u>.

If printing to a printer other than Adobe, it may be necessary to select Page Setup and adjust the scaling to something less than 100% in order for the report to fit on 1 page.



STAAR Performance ("Cleaned")	All Subjects
2022	45
2023	39
Growth 2023	
	Both
Annual Growth	59
Accel Lrng	31
Student Profile	Eco Dis
	66.8
Ethnicity	Af Am
•	,
Students	16.9

Ethnicity Teachers	Af Am 23.1
Experience	
Ts Ave Experience	7.8
Ts Ave Tenure Dist	4.1
APs Ave Experience	2.5
APs Ave Tenure Dist	2.5
Ps Ave Experience	6.0
Ps Ave Tenure Dist	6.0
% Teachers by Years of Experie	nce
Begin	21.6
1-5 Yrs	33.5
6-10 Yrs	16.2
11-20 Yrs	17.6
21-30 Yrs	9.6
>30 Yrs	1.6
	100.1
Teachers by Highest Degree	
No Degree	0.0
Bachelors	91.2
Masters	8.8
Doctorate	0.0
	100.0
Attendance Rate "cleaned"	
2021-22	94.8
2020-21	94.6
4-Year Graduation Rate	
2021-22	_
2020-21	
CCMR	
2021-22	
2020-21	·
Attendance Rate "cleaned"	
2021-22	94.8
2020-21	94.6

	70 IVICCUS CIUGE LEVEL O	. , ,,,,,,,,,,,,,,,,,,,,,,,,,,,,,,,,,,,			
RLA	Math	Science	Social Studies		
48	46	50	27		
45	43	32	15		
	% Meets Grade Level o	r Above			
RLA	Math	Science	Social Studies		
48	46	50	27		
45	43	32	15		
RLA	Math				
55	63				
30	32				
EB	BE/ESL	SpEd	G/T	At Risk	Mobile
18.8	17.9	15.6	11.0	56.7	18.5
Hispanio	. White	Other			
60.2	19.6	3.3			

% Meets Grade Level or Above

Hispanic	White	Other	
12.8	59.3	4.8	