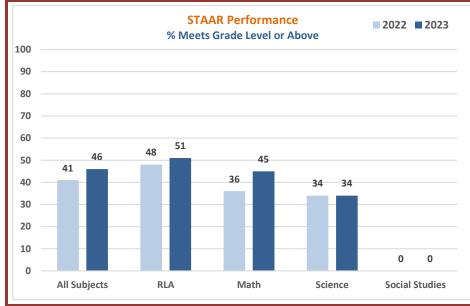
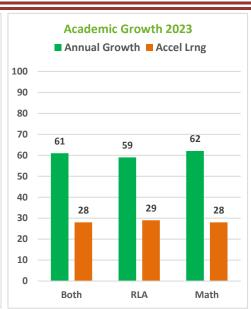
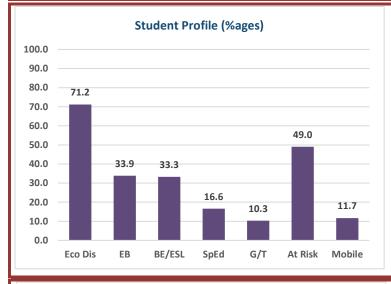
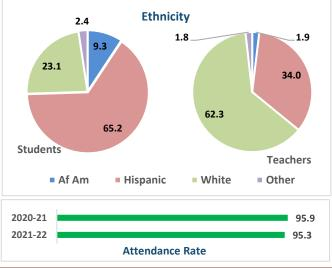
# Campus Name STEPHEN F AUSTIN EL Campus Number 101911102 Total Enrollment 813 Campus Type Elementary Grade Span EE - 05



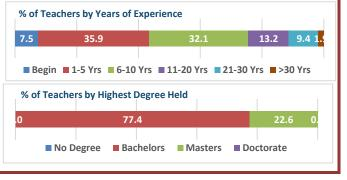










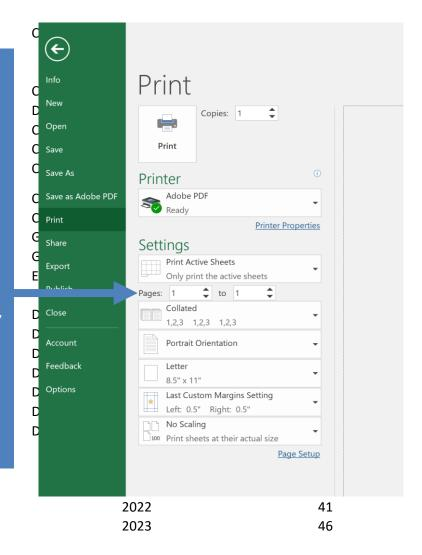


Type the 9-digit Campus Number (with no dashes or spaces) in Cell AG2.

When printing the report, **ONLY** print Page 1.

Print to Adobe <u>if</u> <u>possible</u>.

If printing to a printer other than Adobe, it may be necessary to select Page Setup and adjust the scaling to something less than 100% in order for the report to fit on 1 page.



STAAR Performance ("Cleaned") 2022 2023	All Subjects 41 46
Growth 2023	
	Both
Annual Growth	61
Accel Lrng	28
Student Profile	Eco Dis
	71.2
Ethnicity	Af Am
Students	9.3

Ethnicity Teachers	Af Am 1.9
Experience	
Ts Ave Experience	8.7
Ts Ave Tenure Dist	6.7
APs Ave Experience	3.0
APs Ave Tenure Dist	3.0
Ps Ave Experience	2.0
Ps Ave Tenure Dist	2.0
% Teachers by Years of Experience	
Begin	7.5
1-5 Yrs	35.9
6-10 Yrs	32.1
11-20 Yrs	13.2
21-30 Yrs	9.4
>30 Yrs	1.9
	100.0
Teachers by Highest Degree	
No Degree	0.0
Bachelors	77.4
Masters	22.6
Doctorate	0.0
	100.0
Attendance Rate "cleaned"	
2021-22	95.3
2020-21	95.9
4-Year Graduation Rate	
2021-22	
2020-21	
CCMR	
2021-22	
2020-21	
Attendance Rate "cleaned"	
2021-22	95.3
2020-21	95.9

	70 IVICCUS CIAGE ECVELO	, 10010			
RLA	Math	Science	Social Studies		
48	36	34			
51	45	34			
	% Meets Grade Level or	r Above			
RLA	Math	Science	Social Studies		
48	36	34			
51	45	34			
RLA	Math				
59	62				
29	28				
EB	BE/ESL	SpEd	G/T	At Risk	Mobile
33.9	33.3	16.6	10.3	49.0	11.7
Hispanio	c White	Other			
65.2	23.1	2.4			

% Meets Grade Level or Above

Hispanic	White	Other	
34.0	62.3	1.8	