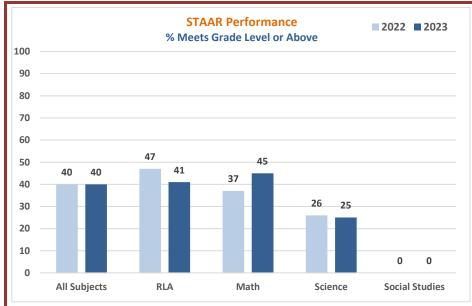
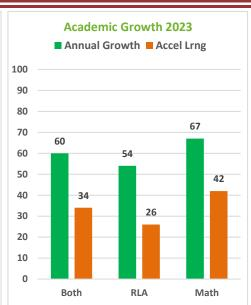
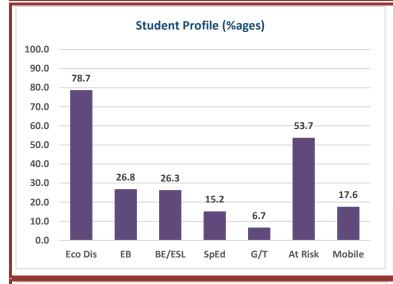
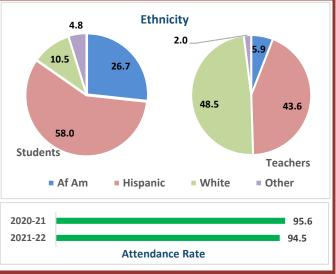
# Campus NameBANUELOS ELCampus Number101911125Total Enrollment764Campus TypeElementaryGrade SpanKG - 05



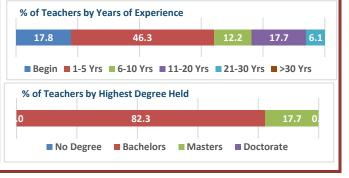










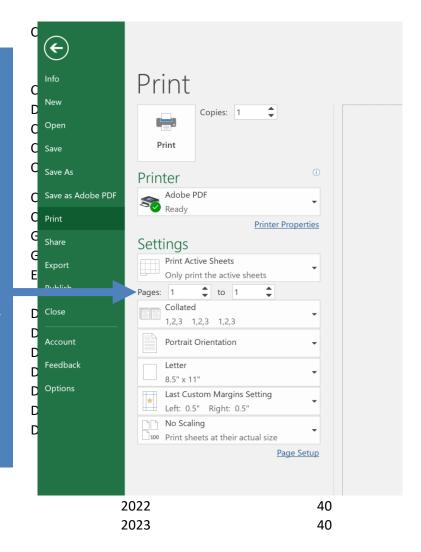


Type the 9-digit Campus Number (with no dashes or spaces) in Cell AG2.

When printing the report, **ONLY** print Page 1.

Print to Adobe <u>if</u> <u>possible</u>.

If printing to a printer other than Adobe, it may be necessary to select Page Setup and adjust the scaling to something less than 100% in order for the report to fit on 1 page.



All Subjects
40
40
Both
60
34
Eco Dis
78.7
Af Am
26.7

Ethnicity Teachers	Af Am 5.9
Experience	
Ts Ave Experience	5.9
Ts Ave Tenure Dist	4.3
APs Ave Experience	8.0
APs Ave Tenure Dist	8.0
Ps Ave Experience	1.0
Ps Ave Tenure Dist	1.0
% Teachers by Years of Experience	<u>!</u>
Begin	17.8
1-5 Yrs	46.3
6-10 Yrs	12.2
11-20 Yrs	17.7
21-30 Yrs	6.1
>30 Yrs	0.0
	100.1
Teachers by Highest Degree	
No Degree	0.0
Bachelors	82.3
Masters	17.7
Doctorate	0.0
	100.0
Attacadas as Data II al assessi	
Attendance Rate "cleaned" 2021-22	94.5
2021-22	95.6
2020-21	93.0
4-Year Graduation Rate	
2021-22	
2020-21	
CCMR	
2021-22	
2020-21	
Attendance Rate "cleaned"	
2021-22	94.5
2020-21	95.6

	70 IVICCUS GIAGE ECTEL O	, , ,,,,,,,,,,,,,,,,,,,,,,,,,,,,,,,,,,,			
RLA	Math	Science	Social Studies		
47	37	26			
41	45	25			
	% Meets Grade Level o	r Above			
RLA	Math	Science	Social Studies		
47	37	26			
41	45	25			
RLA	Math				
54	67				
26	42				
EB	BE/ESL	SpEd	G/T	At Risk	Mobile
26.8	26.3	15.2	6.7	53.7	17.6
		-	-		-
Hispanio	: White	Other			
58.0	10.5	4.8			

% Meets Grade Level or Above

Hispanic	White	Other
43.6	48.5	2.0