Campus Name CLARK EL Campus Number 101911123

Total Enrollment 683 Campus Type Elementary Grade Span KG - 05

2022-23 Accountability Summary

Overall Campus Rating Not Released

Distinction Designations No Distinction Designations Released

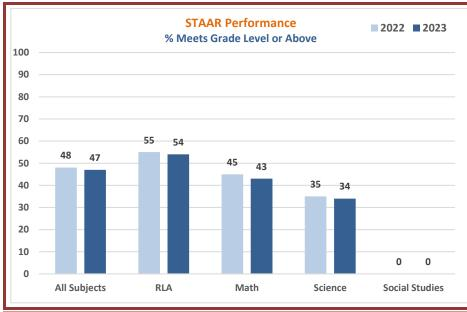
ELA/Reading Science

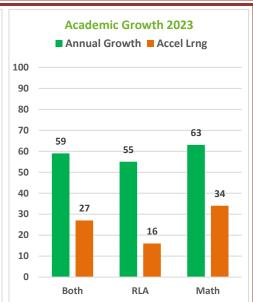
Mathematics Social Studie

Academic Growth Closing the Gaps

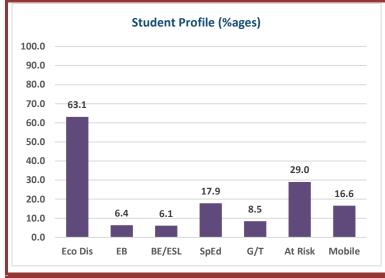
Postsecondary Readiness

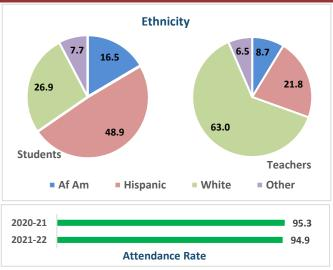
Not Released





Overall Scale Score







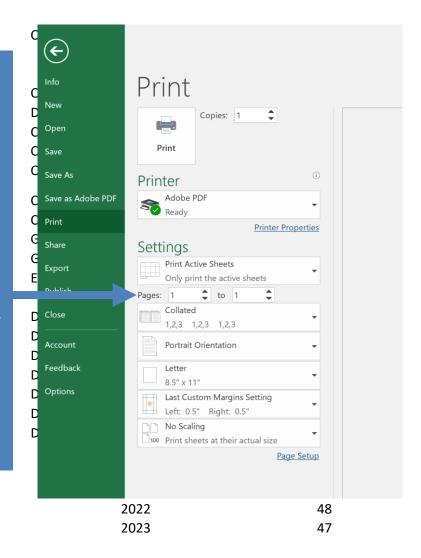


Type the 9-digit Campus Number (with no dashes or spaces) in Cell AG2.

When printing the report, **ONLY** print Page 1.

Print to Adobe <u>if</u> <u>possible</u>.

If printing to a printer other than Adobe, it may be necessary to select Page Setup and adjust the scaling to something less than 100% in order for the report to fit on 1 page.



All Subjects
48
47
Both
59
27
Fac Dia
Eco Dis
63.1
A.C. A
Af Am
16.5

CT 4 4 D D C

....

Ethnicity Teachers	Af Am 8.7
Evnorioneo	
Experience Ts Ave Experience	6.7
Ts Ave Tenure Dist	5.0
APs Ave Experience	1.0
APs Ave Tenure Dist	1.0
Ps Ave Experience	5.0
Ps Ave Tenure Dist	5.0
% Teachers by Years of Experience	ce
Begin	10.7
1-5 Yrs	39.2
6-10 Yrs	39.2
11-20 Yrs	4.4
21-30 Yrs	6.5
>30 Yrs	0.0
	100.0
Teachers by Highest Degree	
No Degree	0.0
Bachelors	86.9
Masters	13.1
Doctorate	0.0
	100.0
Attendance Rate "cleaned"	
2021-22	94.9
2020-21	95.3
4-Year Graduation Rate	
2021-22	
2020-21	
CCMR	
2021-22	
2020-21	
Attendance Rate "cleaned"	24.2
2021-22	94.9
2020-21	95.3

	70 IVICEES GIAGE ECTEL O	. ,			
RLA	Math	Science	Social Studies		
55	45	35			
54	43	34			
	% Meets Grade Level o	r Above			
RLA	Math	Science	Social Studies		
55	45	35			
54	43	34			
RLA	Math				
55	63				
16	34				
EB	BE/ESL	SpEd	G/T	At Risk	Mobile
6.4	6.1	17.9	8.5	29.0	16.6
Hispani	c White	Other			
48.9	26.9	7.7			

% Meets Grade Level or Above

Hispanic	White	Other
21.8	63.0	6.5