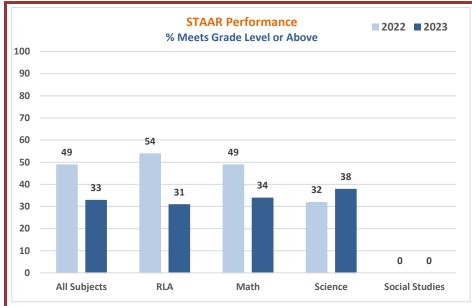
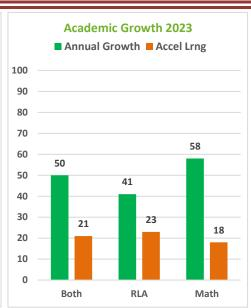
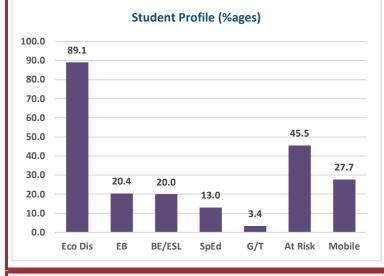
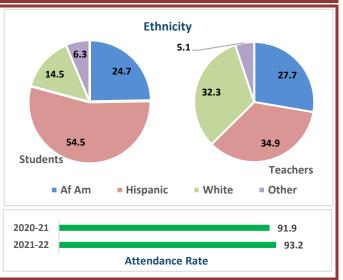
# Campus Name DE ZAVALA EL Campus Number 101911120 Total Enrollment 594 Campus Type Elementary Grade Span KG - 05



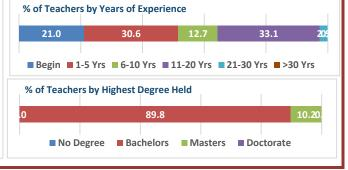










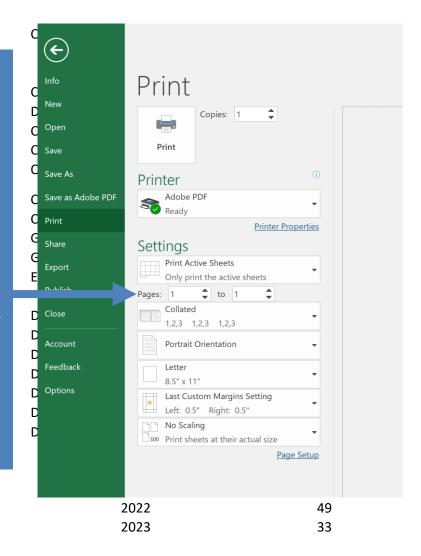


Type the 9-digit Campus Number (with no dashes or spaces) in Cell AG2.

When printing the report, **ONLY** print Page 1.

Print to Adobe <u>if</u> <u>possible</u>.

If printing to a printer other than Adobe, it may be necessary to select Page Setup and adjust the scaling to something less than 100% in order for the report to fit on 1 page.



STAAR Performance ("Cleaned") 2022 2023	All Subjects 49 33
Growth 2023	
	Both
Annual Growth	50
Accel Lrng	21
Student Profile	Eco Dis
	89.1
Ethnicity	Af Am
Students	24.7

Ethnicity Teachers	Af Am 27.7
Experience	
Ts Ave Experience	7.8
Ts Ave Tenure Dist	5.6
APs Ave Experience	5.0
APs Ave Tenure Dist	5.0
Ps Ave Experience	2.0
Ps Ave Tenure Dist	1.0
% Teachers by Years of Exp	erience
Begin	21.0
1-5 Yrs	30.6
6-10 Yrs	12.7
11-20 Yrs	33.1
21-30 Yrs	2.5
>30 Yrs	0.0
	99.9
Teachers by Highest Degree	
No Degree	0.0
Bachelors	89.8
Masters	10.2
Doctorate	0.0 100.0
	100.0
Attendance Rate "cleaned"	
2021-22	93.2
2020-21	91.9
4-Year Graduation Rate	
2021-22	
2020-21	
CCMR	
2021-22	
2020-21	•
2020 21	
Attendance Rate "cleaned"	
2021-22	93.2
2020-21	91.9

	70 IVICCUS CIUGE ECICIO	. , ,,,,,,,,,,,,,,,,,,,,,,,,,,,,,,,,,,,			
RLA	Math	Science	Social Studies		
54	49	32			
31	34	38			
	% Meets Grade Level o	r Above			
RLA	Math	Science	Social Studies		
54	49	32			
31	34	38			
RLA	Math				
41	58				
23	18				
EB	BE/ESL	SpEd	G/T	At Risk	Mobile
20.4	20.0	13.0	3.4	45.5	27.7
20.4	20.0	13.0	3.4	45.5	27.7
Hispanio	c White	Other			
54.5	14.5	6.3			

% Meets Grade Level or Above

Hispanic	White	Other
34.9	32.3	5.1