Campus Name LAMAR EL Campus Number 101911111

Total Enrollment 542 Campus Type Elementary Grade Span EE - 05

2022-23 Accountability Summary

Overall Campus Rating Not Released

Distinction Designations No Distinction Designations Released

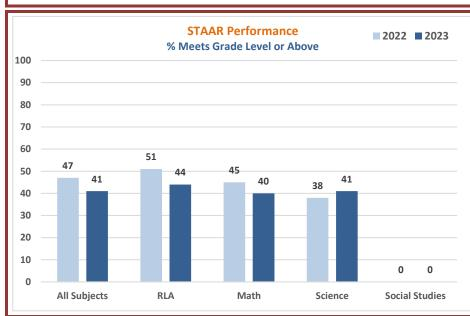
ELA/Reading Science

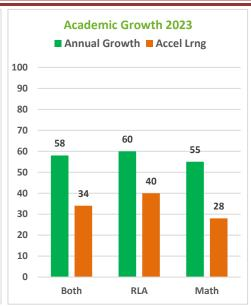
Mathematics Social Studie

Academic Growth
Closing the Gaps

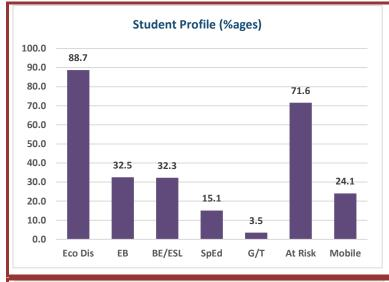
Postsecondary Readiness

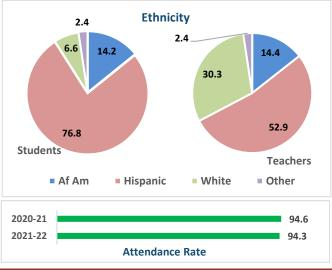
Not Released



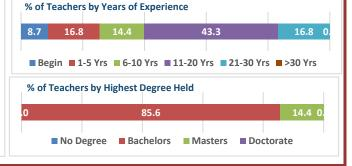


Overall Scale Score







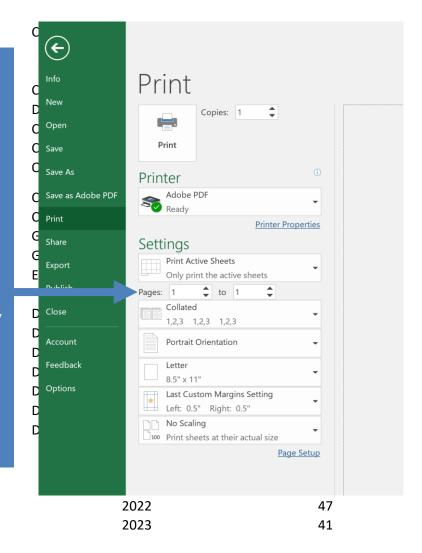


Type the 9-digit Campus Number (with no dashes or spaces) in Cell AG2.

When printing the report, **ONLY** print Page 1.

Print to Adobe <u>if</u> <u>possible</u>.

If printing to a printer other than Adobe, it may be necessary to select Page Setup and adjust the scaling to something less than 100% in order for the report to fit on 1 page.



STAAR Performance ("Cleaned")	All Subjects
2022	47
2023	41
Growth 2023	
	Both
Annual Growth	58
Accel Lrng	34
7.10006	•
Student Profile	Eco Dis
	88.7
Ethnicity	Af Am
Students	14.2

Ethnicity Teachers	Af Am 14.4
Experience	12.1
Ts Ave Experience Ts Ave Tenure Dist	12.1
	8.3 8.0
APs Ave Experience APs Ave Tenure Dist	3.0
Ps Ave Experience	3.0 4.0
Ps Ave Tenure Dist	4.0
% Teachers by Years of Experience	
Begin	8.7
1-5 Yrs	16.8
6-10 Yrs	14.4
11-20 Yrs	43.3
21-30 Yrs	16.8
>30 Yrs	0.0 100.0
Teachers by Highest Degree	100.0
No Degree	0.0
Bachelors	85.6
Masters	14.4
Doctorate	0.0
	100.0
Attendance Rate "cleaned"	
2021-22	94.3
2020-21	94.6
4-Year Graduation Rate	
2021-22 2020-21	•
2020-21	•
CCMR	
2021-22	
2020-21	
Attendance Rate "cleaned"	
2021-22	94.3
2020-21	94.6

	70 IVICCUS GIAGE ECVELO	, 10010			
RLA	Math	Science	Social Studies		
51	45	38			
44	40	41			
	% Meets Grade Level or	r Above			
RLA	Math	Science	Social Studies		
51	45	38			
44	40	41			
RLA	Math				
60	55				
40	28				
EB	BE/ESL	SpEd	G/T	At Risk	Mobile
32.5	32.3	15.1	3.5	71.6	24.1
		- · -	3.0		
Hispani	c White	Other			
76.8	6.6	2.4			

% Meets Grade Level or Above

Hispanic	White	Other	
52.9	30.3	2.4	