Campus Name JESSIE LEE PUMPHREY EL

Total Enrollment 555 Campus Type Elementary

101911126 **Campus Number**

> **Grade Span EE - 05**

Overall Scale Score

2022-23 Accountability Summary

Overall Campus Rating Not Released

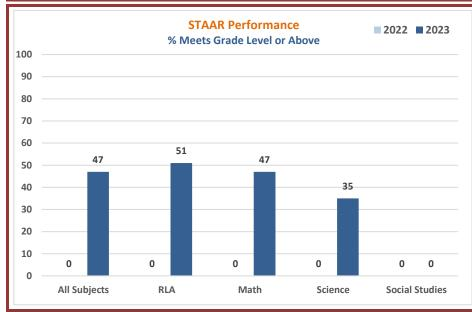
No Distinction Designations Released

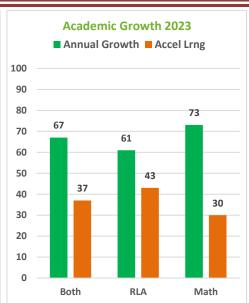
Distinction Designations ELA/Reading Science

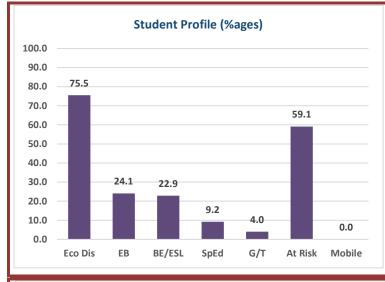
Mathematics

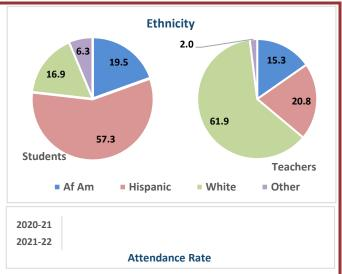
Academic Growth Closing the Gaps

Postsecondary Readiness

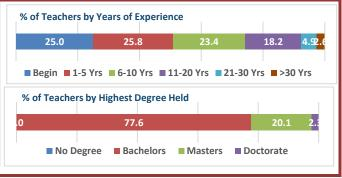










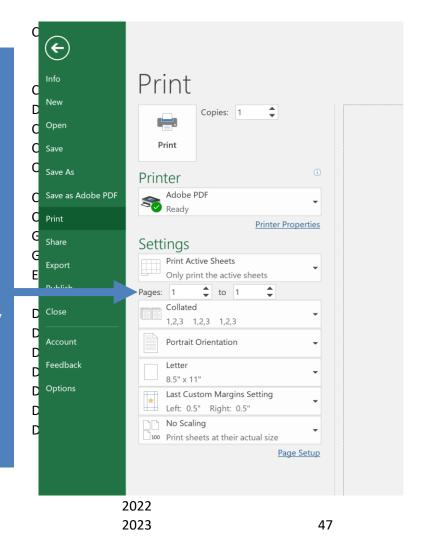


Type the 9-digit Campus Number (with no dashes or spaces) in Cell AG2.

When printing the report, **ONLY** print Page 1.

Print to Adobe <u>if</u> <u>possible</u>.

If printing to a printer other than Adobe, it may be necessary to select Page Setup and adjust the scaling to something less than 100% in order for the report to fit on 1 page.



STAAR P	Performance ("Cleaned") 2022	All Subjects
	2023	47
	Growth 2023	
		Both
	Annual Growth	67
	Accel Lrng	37
	Student Profile	Eco Dis
	Student Frome	75.5
		75.5
Ethnicity		Af Am
Students		19.5

Ethnicity Teachers	Af Am 15.3
Experience	
Ts Ave Experience	7.6
Ts Ave Tenure Dist	5.0
APs Ave Experience	1.0
APs Ave Tenure Dist	1.0
Ps Ave Experience	12.0
Ps Ave Tenure Dist	12.0
% Teachers by Years of Experience	ce
Begin	25.0
1-5 Yrs	25.8
6-10 Yrs	23.4
11-20 Yrs	18.2
21-30 Yrs	4.9
>30 Yrs	2.6
	99.9
Teachers by Highest Degree	
No Degree	0.0
Bachelors	77.6
Masters	20.1
Doctorate	2.3
	100.0
Attendance Rate "cleaned"	
2021-22	
2020-21	
	·
4-Year Graduation Rate	
2021-22	•
2020-21	•
CCMR	
2021-22	
2020-21	
Allerda de Polo III de III	
Attendance Rate "cleaned"	
2021-22	•
2020-21	

RLA	Math	Science	Social Studies		
51	47	35			
	% Meets Grade Level or	Above			
RLA	Math	Science	Social Studies		
51	47	35	·		
RLA	Math				
61	73				
43	30				
EB	BE/ESL	SpEd	G/T	At Risk	Mobile
24.1	22.9	9.2	4.0	59.1	
Hispani 57.3	c White 16.9	Other 6.3			

% Meets Grade Level or Above

Hispanic	White	Other	
20.8	61.9	2.0	