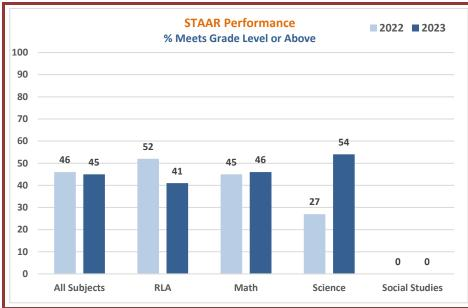
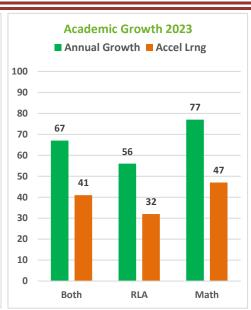
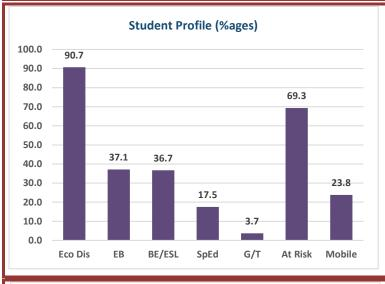
Campus Name SAN JACINTO EL 101911112 **Campus Number Total Enrollment 657** Campus Type Elementary **Grade Span EE - 05** 2022-23 Accountability Summary **Overall Campus Rating Not Released Overall Scale Score Not Released Distinction Designations No Distinction Designations Released** ELA/Reading Science Academic Growth Postsecondary Readiness

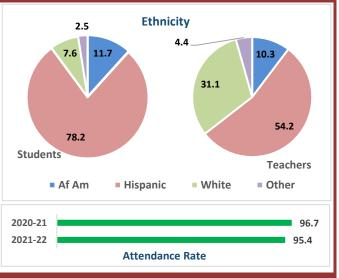
Closing the Gaps



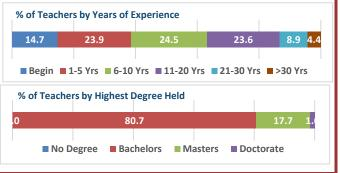
Mathematics









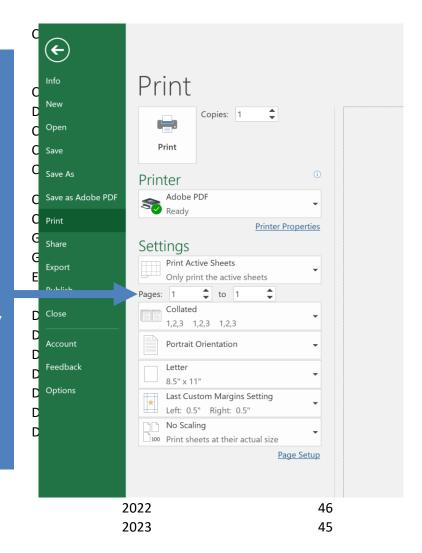


Type the 9-digit Campus Number (with no dashes or spaces) in Cell AG2.

When printing the report, **ONLY** print Page 1.

Print to Adobe <u>if</u> <u>possible</u>.

If printing to a printer other than Adobe, it may be necessary to select Page Setup and adjust the scaling to something less than 100% in order for the report to fit on 1 page.



STAAR Performance ("Cleaned") 2022 2023	All Subjects 46 45
Growth 2023	
	Both
Annual Growth	67
Accel Lrng	41
Student Profile	Eco Dis
	90.7
Ethnicity	Af Am
Students	11.7

Ethnicity Teachers	Af Am 10.3
Experience	
Ts Ave Experience	9.9
Ts Ave Tenure Dist	8.5
APs Ave Experience	1.0
APs Ave Tenure Dist	1.0
Ps Ave Experience	2.0
Ps Ave Tenure Dist	2.0
% Teachers by Years of Experience	9
Begin	14.7
1-5 Yrs	23.9
6-10 Yrs	24.5
11-20 Yrs	23.6
21-30 Yrs	8.9
>30 Yrs	4.4
	100.0
Teachers by Highest Degree	
No Degree	0.0
Bachelors	80.7
Masters	17.7
Doctorate	1.6
	100.0
Attandance Date II.dean all	
Attendance Rate "cleaned" 2021-22	05.4
2021-22	95.4 96.7
2020-21	90.7
4-Year Graduation Rate	
2021-22	
2020-21	
CCMR	
2021-22	
2020-21	
Attendance Rate "cleaned"	
2021-22	95.4
2020-21	96.7

, -					
RLA	Math	Science	Social Studies		
52	45	27			
41	46	54			
%	Meets Grade Level o	r Above			
RLA	Math	Science	Social Studies		
52	45	27			
41	46	54			
RLA	Math				
56	77				
32	47				
32	47				
EB	BE/ESL	SpEd	G/T	At Risk	Mobile
37.1	36.7	17.5	3.7	69.3	23.8
Hispanic	White	Other			
78.2	7.6	2.5			

% Meets Grade Level or Above

Hispanic	White	Other	
54.2	31.1	4.4	